


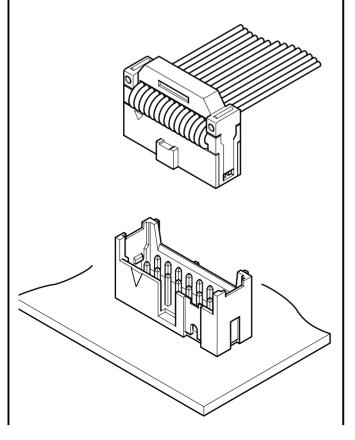
RK HEADER

54mm Shrouded headers

2.54mm



This low profile box header is best suited for high-density, low-cost internal connections in office automation equipment.



Features -

Interchangeability

This header was designed to mate with the receptacle side of connectors conforming to MIL-C-83503, including JST's RA connector.

Low cost

The posts are selectively gold-plated at their mating end and tin-plated on their solder side. This reduces costs without hampering the connector's effectiveness. (Headers with completely tin-plated contacts are also available.)

Low-profile

The header has a low profile with a mounting height of 19.0mm when a plug with a strain relief is used.

This height is approximately 10.0mm lower than the mounting height of the conventional MIL-C-83503 header and thus maximizes the efficient use of space in electronic equipment.

· No contamination by flux or cleaning fluids

Sufficient stand-off area is provided to prevent flux and cleaning fluid contamination.

Specifications -

Current rating: 1.0A AC, DCVoltage rating: 300V AC, DC

• Temperature range: (including temperature rise in applying

electrical current)

-55°C to +125°C(gold-plated) -55°C to +105°C(tin-plated)

• Applicable PC board thickness: 1.6mm

* RoHS compliant products are published.

* Refer to "General Instruction and Notice when using Terminals and Connectors" at the end of this catalog.

* Contact JST for details.

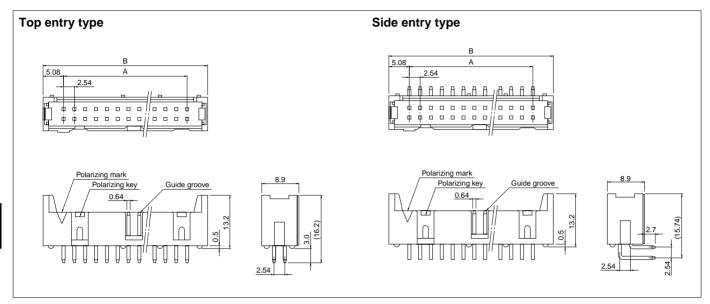
Standards -

Recognized E60389

⊕ Certified LR20812

RK HEADER

Connector



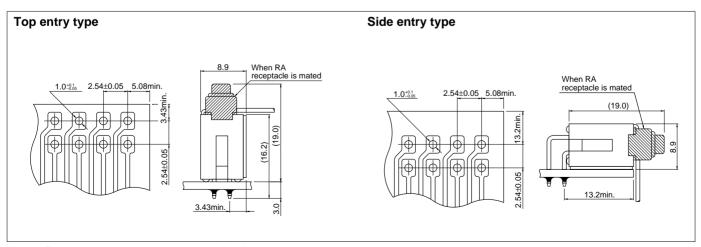
Cir- cuits	Model No.						Dimensions (mm)		
	Gold-plated header		Tin-plated header			Polariz- ing key		В	Q'ty / box
	Top entry type	Side entry type	Top entry type	Side entry type	g. 55.75	gcy	A	В	
14	RK-H141TD-0130	RK-H141SD-0110	RK-H141TD-0190	RK-H141SD-0190	1	1	15.24	25.40	100
34	RK-H341TD-0130	RK-H341SD-0110	RK-H341TD-0190	RK-H341SD-0190	1	2	40.64	50.80	50
40	RK-H401TD-0130	RK-H401SD-0110	RK-H401TD-0190	RK-H401SD-0190	1	2	48.26	58.42	50

Post: Gold-plated product: Side entry type; Brass, nickel-undercoated, Mating part; gold-plated, Insulation displacement part; tin-plated (reflow treatment)

Top entry type; Brass, nickel-undercoated, Overall; gold-plated Tin-plated product; Brass, copper-undercoated, tin-plated (reflow treatment) Housing: PBT, UL94-0, black

RoHS compliance This product displays (LF)(SN) on a label. (Except gold-plated product, top entry type)

PC board layout (viewed from soldering side) and Assembly layout



Note: 1. Tolerances are non-cumulative: ±0.05mm for all centers.

^{2.} Hole dimensions differ according to the kind of PC board and piercing method. The dimensions above should serve as a guideline. Contact JST for details.