
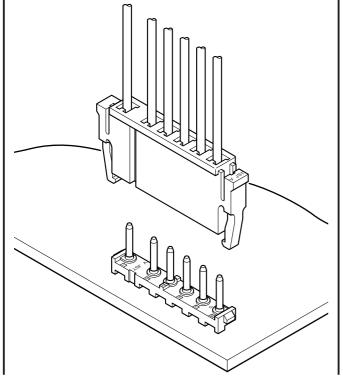


# **DV CONNECTOR** Disconnectable Crimp style connectors



One position has a different pitch than the others. This provides the connector with polarization and prevents misinsertion.



### Features -

#### Secure mounting

The housing look feature secures the connector with the header, ensuring that a stable connection is maintained during vibration.

#### • Twin-beam contacts

Each contact has two wiping areas, ensuring a stable and reliable connection.

### Housing lances

The lances on the resilient housing ensure each insertion and secure locking of the contact into housing.

# Specifications -

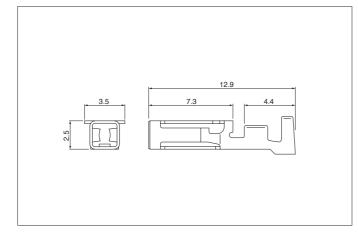
- Current rating: 5A AC, DC (AWG #20)
- Voltage rating: 250V AC, DC
- Temperature range: -25°C to +85°C (including temperature rise in applying electrical current)
- Contact resistance: Initial value/10m  $\Omega$  max.
- Insulation resistance: 1,000M  $\Omega$  min.
- Withstanding voltage: 1,500V AC/minute
- Applicable wire: AWG #24 to #20
  - 0.22 to 0.5mm<sup>2</sup>
- Applicable PC board thickness: 1.6mm
- \* RoHS compliant products are published.
- \* Temperature Range:
- The aforementioned temperature range of this connector is described in JST Standard Product Specification.
- \* Refer to "General Instruction and Notice when using
- Terminals and Connectors" at the end of this catalog.
- \* Contact JST for details.

# Standards —

- Recognized E60389
- G: Certified LR20812

# **DV** CONNECTOR

### Contact -



Model No.	Applicable wire			Q'ty /				
	mm <sup>2</sup>	AWG #	Insulation O.D. (mm)	reel				
SDY-01T-P1.6ASV	0.22 to 0.5	24 to 20	1.5 to 2.7	6,000				
Material and Finish								

Phosphor bronze, tin-plated (reflow treatment)

В

12.5

17.5

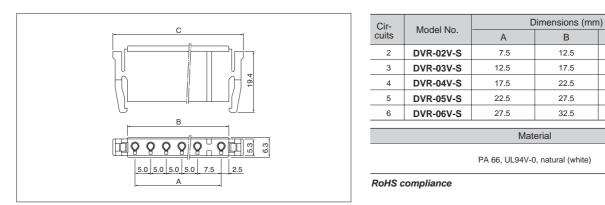
22.5

27.5

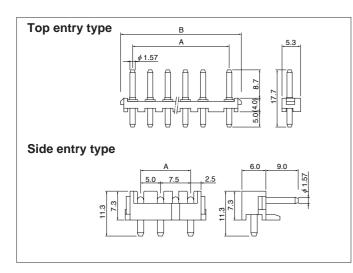
32.5

**RoHS** compliance

## Housing -



### Header -



Cir- cuits	Model No.		Dimensions (mm)		Q'ty / box		
	Top entry type	Side entry type	А	В	Top entry type	Side entry type	
2	B02B-DVS-L	S02B-DVS-L	7.5	12.5	500	250	
3	B03B-DVS-L	S03B-DVS-L	12.5	17.5	500	250	
4	B04B-DVS-L	_	17.5	22.5	250	—	
5	B05B-DVS-L	_	22.5	27.5	250	—	
6	B06B-DVS-L	_	27.5	32.5	200	_	
Material and Finish							

Pin: Brass, nickel-undercoated, tin/copper alloy-plated Wafer: Glass-filled PBT, UL94V-0, natural (white)

**RoHS compliance** This product displays (LF) on a label.

Q'ty / bag

500

500

500

500

500

С

21.7

26.7

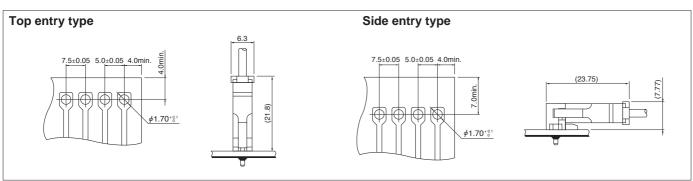
31.7

36.7

41.7

# **DV** CONNECTOR

## PC board layout (viewed from soldering side) and Assembly layout -



Note:

Tolerances are non-cumulative: ±0.05mm for all centers.
Hole dimensions differ according to the kind of PC board and piercing method. The dimensions above should serve as a guideline. Contact JST for details.

### Crimping machine, Applicator-

Contact	Crimping machine	Crimp applicator	Dies	Crimp applicator with dies
SDY-01T-P1.6ASV	AP-K2N	MKS-L	MK/SDY-01-16AS	APLMK SDY01-16AS
		-	-	_