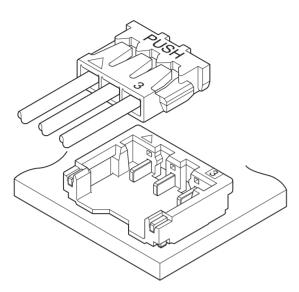


ACH CONNECTOR



1.2mm pitch/Disconnectable Crimp style connectors



This ACH connector is compact and low profile type, height: 1.4mm and width 4.3mm,1.2mm pitch wire-to-board connector.

- Top entry but side feed type
- Connector for DC power supply
- Corresponding to sucking nozzle of pick and place machine

Specifications -

• Current rating: 2A/1 to 3 circuits AC, DC (AWG #28)

1.5A/4 circuits AC, DC (AWG #28)

• Voltage rating: 50V AC, DC

• Temperature range: -25°C to +85°C

(including temperature rise in applying

electrical current)

• Contact resistance: Initial value/10m Ω max.

After environmental testing/20m Ω max.

Insulation resistance: 100M Ω min.
Withstanding voltage: 500V AC/minute

 Applicable wire: Conductor size/AWG #30 to #28 Insulation O.D./0.5 to 0.63mm

* Compliant with RoHS.

* Refer to "General Instruction and Notice when using Terminals and Connectors" at the end of this catalog.

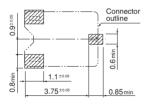
* Contact JST for details.

Standards-

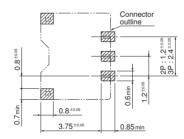
Recognized E60389

PC board layout (viewed from component side) and Assembly layout

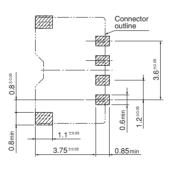
<Single circuit>

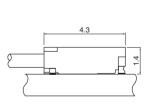


<2, 3 circuits>



<4 circuits>

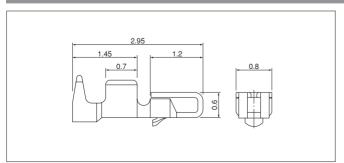




Note: 1. Tolerances are non-cumulative: ±0.05mm for all centers.

2. The dimensions above should serve as a guideline. Contact JST for details.

Contact



Model No.	Applicable wire		Insulation O.D. (mm)	O'ty / rool
	mm²	AWG#	insulation O.D. (IIIII)	Q ty / Teel
SACH-003G-P0.2	0.05~0.08	30~28	0.5~0.63	30,000

Material and Finish

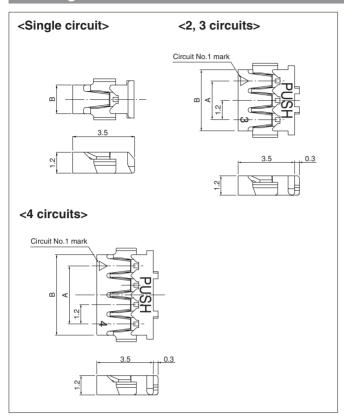
Copper alloy, nickel-undercoated, gold-plated

RoHS compliance

	Crimping	Applicator			
Contact	machine	Crimp applicator	Dies	Crimp applicator with dies	
0.4.0U.0000 P0.0	AP-K2N	MKS-L-10-3	MK/SACH-003-02	APLMK SACH003-02	
SACH-003G-P0.2		_	_	_	

ACH CONNECTOR

Housing



Circuito	Circuits Model No.	Dimensions (mm)		Q'ty /
Circuits		Α	В	bag
1	ACHR-01V-A-S	_	1.6	2,000
2	ACHR-02V-S	1.2	2.6	1,000
3	ACHR-03V-S	2.4	3.8	1,000
4	ACHR-04V-A-S	3.6	5.0	1,000

Material

PBT, UL94V-0, natural (white)

RoHS compliance

<For reference> As the color identification, the following alphabet shall be put in the underlined part. For availability, delivery and minimum order quantity, contact JST.

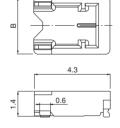
ex. ACHR-02V-00

S...natural (white)

K…black

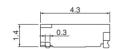
Shrouded header

<Single circuit>

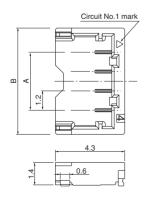


Circuit No.1 mark

<2, 3 circuits>



<4 circuits>



Circuits Model No.	Model No	Dimensions (mm)		Q'ty / reel
	Α	В		
1	BM01B-ACHSS-A-GAN-ETF	ı	3.2	4,500
2	BM02B-ACHSS-GAN-TF	1.2	4.2	4,500
3	BM03B-ACHSS-GAN-TF	2.4	5.4	4,500
4	BM04B-ACHSS-A-GAN-TF	3.6	6.6	4,500

Material and Finish

Contact: Copper alloy, nickel-undercoated, gold-plated (nickel-stripe) Housing: Heat resisting resin, UL94V-0, natural (ivory) Solder tab: Copper alloy, copper-undercoated, tin-plated (reflow treatment)

RoHS compliance This product displays (LF)(SN) on a label.

<For reference> As the color identification,

the following alphabet shall be put in the underlined part. For availability, delivery and minimum order quantity, contact JST.

ex. BM02B-ACHSS-GAN-TF

S...natural (ivory)

K...black